

Published on Web 05/04/2009

Ruthenium-Catalyzed Carbonylation at Ortho C–H Bonds in Aromatic Amides Leading to Phthalimides: C–H Bond Activation Utilizing a Bidentate System

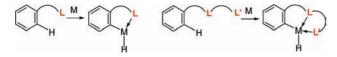
Satoshi Inoue, Hirotaka Shiota, Yoshiya Fukumoto, and Naoto Chatani*

Department of Applied Chemistry, Faculty of Engineering, Osaka University, Suita, Osaka 565-0871, Japan

Received January 7, 2009; E-mail: chatani@chem.eng.osaka-u.ac.jp

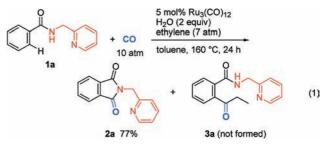
Chelation-assisted transformation has emerged as a powerful alternative method for the direct conversion of arenes and alkanes into new products.¹ These reactions allow for the highly site-selective transformation of a C–H bond proximal to a coordinating functional group into a new C–X bond (X = C, O, N, F, Cl, Br, I, Si). A wide variety of functional groups, such as ketone, ester, amide, pyridine, oxazoline, imine, and cyano groups, have been reported to function as directing groups. In most cases reported to date, a monodentate system has been utilized. In contrast, a bidentate system has rarely been used for the catalytic activation of C–H bonds,² although such a system has the potential to lead to new catalytic reactions that cannot be achieved using a conventional monodentate system (Scheme 1).

Scheme 1. Monodentate and Bidentate Systems

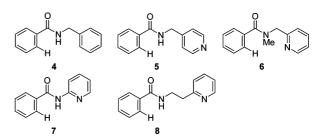


Carbonyl groups have rarely been used as directing groups in the carbonylation of C-H bonds reported to date³⁻⁷ because the coordination of a carbonyl group, which has a relatively poor coordination ability, must compete with the higher pressure of CO. We expected that the bidentate system would bind tightly to catalysts even under higher CO pressure, thereby bringing the catalyst into close proximity to a C-H bond, which may then cleave. To evaluate the feasibility of this methodology, amide 1a, in which the pyridin-2-ylmethylamine moiety would strongly coordinate to the catalyst as a N,N donor even under higher CO pressure, was chosen as a test substrate. In addition, the directing group can be easily converted into another functional group, which is potentially useful in terms of organic synthesis. Herein we report on the Ru-catalyzed cyclocarbonylation of aromatic amides leading to phthalimides through C-H bond activation.

The reaction of amide 1a with CO and ethylene in the presence of Ru₃(CO)₁₂ in toluene at 160 °C under the same reaction conditions as used in the monodentate system^{4a,b} did not give the expected product 3a; instead, the phthalimide 2a was formed in 25% yield. Curiously, the formation of 2a involves the carbonylation of a C-H bond. Encouraged by this promising result, we then optimized the reaction conditions to maximize the yield of 2a. The conversion of 1a to 2a requires the release of two hydrogen atoms, suggesting that the reaction requires a hydrogen acceptor for high conversion to be achieved. In fact, in the absence of ethylene, 2a was not formed. Other alkenes, such as norbornene and methyl acrylate or aldehydes, which are also known to serve as hydrogen acceptors, were also ineffective. Finally, we found that the carbonylation of 1a in the presence of ethylene as a H₂ acceptor and H₂O (2 equiv) resulted in an effective catalytic system (eq 1).⁸

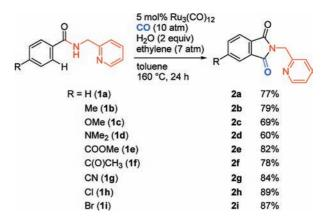


No reaction occurred when the corresponding benzyl amide 4 or amide 5 was used in place of 1a as the substrate, indicating that the coordination in a N,N fashion is a key step for the reaction to proceed. Furthermore, the reaction of *N*-methyl amide 6 did not result in any carbonylation products. Amides having shorter and longer carbon chains, as in 7 and 8, also did not give the corresponding phthalimides.



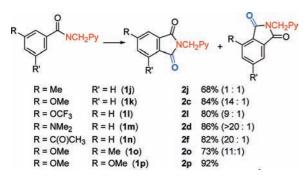
Scheme 2 shows the results of the reaction of para-substituted aromatic amides under standard reaction conditions: amide (1 mmol), CO (10 atm), ethylene (7 atm), H₂O (2 mmol), and Ru₃(CO)₁₂ (0.05 mmol) in toluene (3 mL) at 160 °C for 24 h. A wide variety of functional groups, including methoxy, amino, ester, ketone, cyano, chloro, and even bromo substituents, could be substituted for aromatic amides. In all cases, substituted phthalimides were obtained in high yields.

Scheme 2. Carbonylation of Para-Substituted Aromatic Amides



We next examined the regioselectivity of the carbonylation using meta-substituted aromatic amides (Scheme 3). The reaction of meta

Scheme 3. Carbonylation of Meta-Substituted Aromatic Amides



methyl-substituted aromatic amide 1j gave a nearly 1:1 regioisomeric mixture of imide.⁹ However, the use of 1k bearing a methoxy group led to the selective formation of 2c, in which the less hindered C-H bond selectively underwent carbonylation. The same selectivity was observed in the case of the CF3O, Me2N, and ketosubstituted amides. These results suggest that electronic effects are not a dominant factor but that the steric nature of the substituents has a significant effect on the regioselectivity of the reaction. As shown in the case of 10, a methoxy group has a more significant effect on the regioselectivity than a methyl group.

For information on the reaction mechanism, ¹H NMR experiments on a stoichiometric reaction were performed. When 1b (0.02 mmol) was treated with $Ru_3(CO)_{12}$ (0.008 mmol) in toluene- d_8 at 130 °C under N₂ in a sealed tube, 1b was completely consumed within 15 h, and a new ruthenium complex 9 was formed as a single organometallic product. Electrospray ionization mass spectrometry showed that the complex consisted of two Ru atoms, two molecules of 1b, and four molecules of CO.¹⁰ The structure of 9 was confirmed by X-ray crystallography, which showed that 1b binds to one Ru atom in the expected N,N fashion and the carbonyl oxygen binds to the other Ru atom as an O donor (Figure 1).^{10,11}



Figure 1. ORTEP drawing of 9.

The dinuclear Ru(I) complex 9 remained intact even when it was heated at 130 °C for an extended period of time. However, it was found to show a high catalytic activity. The reaction of 1b in the presence of 9 as the catalyst in place of $Ru_3(CO)_{12}$ under the standard reaction conditions gave 2b in 88% isolated yield. In sharp contrast, no reaction occurred for the reaction of 1b in the presence of 9 as a catalyst under the standard reaction conditions but without H_2O . This result shows that the presence of H_2O is required for the conversion of 9 into an active catalytic species.¹² On the basis of these results, we speculate that 9 is not included in the main catalytic cycle but that an active catalytic species is probably generated from 9 by reduction under water-gas-shift reaction conditions (H₂O and CO).¹³ This explains why the addition of H₂O is necessary for the carbonylation to proceed (77% yield in the presence of H_2O , 25% yield in the absence of H_2O).

In summary, the findings herein demonstrate that aromatic amides having a pyridin-2-ylmethylamine moiety undergo ortho carbonylation of C-H bonds, leading to phthalimides.^{14,15} The bidentate system has the potential for the exploration of new reactions that have not been achieved by conventional monodentate-assisted systems. In order to rationalize the reaction mechanism of the new carbonylation of C-H bonds, studies of stoichiometric reactions intended to permit the isolation of key intermediates are now underway.

Acknowledgment. This work was supported in part by a Grantin-Aid for Scientific Research on Priority Areas "Advanced Molecular Transformations of Carbon Resources" from Monbusho (The Ministry of Education, Culture, Sports, Science and Technology). S.I. expresses his special thanks to the Global COE Program of Osaka University. We acknowledge Professor Pierre Braunstein (Université Louis Pasteur, Strasbourg) for discussion of the reaction mechanism and Dr. Masato Ohashi (Osaka University) for assistance with X-ray analysis.

Supporting Information Available: Experimental procedures and characterization data for all new compounds. This material is available free of charge via the Internet at http://pubs.acs.org/.

References

- (1) For recent reviews on chelation assisted transformation, see: (a) Kakiuchi, F.; Chatani, N. Adv. Synth. Catal. **2003**, 345, 1077. (b) Dick, A. R.; Sanford, M. S. Tetrahedron **2006**, 62, 2439. (c) Godula, K.; Sames, D. Science **2006**, 312, 67. (d) Alberico, D.; Scott, M. E.; Lautens, M. Chem. Rev. 2007, 107, 174. (e) Campeau, L.-C.; Stuart, D. R.; Fagnou, K. Aldrichimica Acta 2007, 40, 35. (f) Directed Metallation; Chatani, N., Ed.; Topics in Organometallic Chemistry, Vol. 24; Springer: Berlin, 2007. (g) Kakiuchi, F.; Kochi, T. Synthesis 2008, 3013.
- (2) Zaitsev, V. G.; Shabashov, D.; Daugulis, O. J. Am. Chem. Soc. 2005, 127, 13154.
- (3) For our papers on C-H bond carbonylation of sp²-nitrogen-containing compounds, see: Imoto, S.; Uemura, T.; Kakiuchi, F.; Chatani, N. Synlett 2007, 170, and references therein.
- (4) For pyridine and oxazoline as directing groups, see: (a) Chatani, N.; Ie, Y.; Kakiuchi, F.; Murai, S. J. Org. Chem. 1997, 62, 2604. (b) Ie, Y.; Chatani, N.; Ogo, T.; Marshall, D. R.; Fukuyama, T.; Kakiuchi, F.; Murai, S. J. Org. Chem. 2000, 65, 1475. (c) Guan, Z.-H.; Ren, Z.-H.; Spinella, S. M.; Yu, S.; Liong, Y. M.; Zhang, Y. LAW, Chew Soc. 2000, 131, 720.
- S. O'g, C. K., 2006, 65, 1475. (c) Statistics of the second state of the 2004, 126, 14342. (b) Orito, K.; Miyazawa, M.; Nakaura, T.; Horibata, A.; Ushito, H.; Nagasaki, H.; Yuguchi, M.; Yamashita, S.; Yamazaki, T.; Tokuda, M. J. Org. Chem. 2006, 71, 5951.
- 14082
- (8) The yield of 2a was 25% when the reaction was carried out in the absence of H_2O .
- (9) This result is in sharp contrast to those obtained using monodentate systems such as 2-arylpyridines and 2-aryloxazolines, in which the less hindered C-H bonds exclusively underwent carbonylation in the case of meta Mesubstituted substrates (see ref 4a, b).
- (10) See the Supporting Information.
- (11) (a) Patra, Ŝ.; Bera, J. K. Organometallics 2006, 25, 6054. (b) Nag, S.; Butcher, R. J.; Bhattacharya, S. *Eur.* J. *Inorg. Chem.* **2007**, 1251. Also see: (c) Koike, T.; Ikariya, T. *Organometallics* **2005**, *24*, 724.
- (12) A mononuclear Ru(0) species is proposed as a key catalytic species that is also generated directly from Ru₃(CO)₁₂ under these reaction conditions.
- (13)Venalainen, T.; Pakkanen, T. A.; Pakkanen, T. T.; Iiskola, E. J. Organomet. Chem. 1986, 314, C49.
- (14) For a recent paper on the preparation of phthalimides by Pd-catalyzed carbonylation of o-halobenzoates with amines, see: Worlikar, S. A.; Larock, R. C. J. Org. Chem. 2008, 73, 7175.
- (15) Product 2a can be easily converted to phthalic acid in 96% isolated yield by hydrolysis with KOH in EtOH/H₂O. Treatment of 2a with KOH in EtOH/H2O followed by the reaction with p-toluenesulfonyl chloride and benzylamine gave N-benzyl phthalimide in 55% yield.

JA900046Z